
Product Environmental Profile

EXXACT SW TWO-WAY WITH LAMP





General information

EXXACT SW TWO-WAY WITH LAMP -WDE002164 Representative product

Description of the product

The main function of EXXACT SW TWO-WAY WITH LAMP SCREWLESS WHITE is to offer a standard to high-end range of switches for flush or surface mounting. Depending of version it can be combined with various kinds of design frames in different colours.

EXXACT Rocker Switches 16A, 250V AC (10A for the crown, clutch 5K) with red LED display.

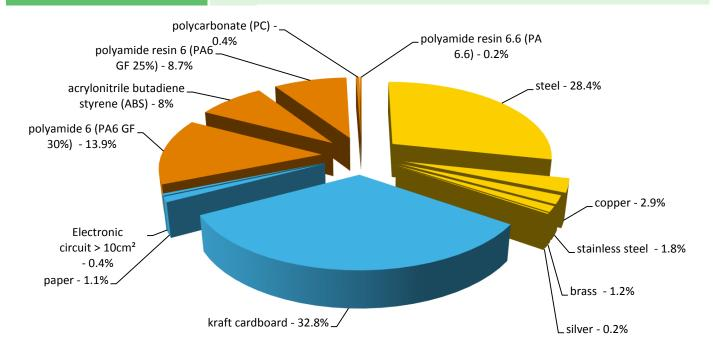
Functional unit

Establish, support and interrupt for 20 years rated currents in normal conditions of circuit characterized by the current 16A/10A, including any conditions specified for overload in operation characterized by the current 16A, for the operating voltage 250V for a specified time in accordance with the standard IEC 60669-1.

Constituent materials

Reference product mass

101.72 g including the product, its packaging and additional elements and accessories



Substance assessment

Products of this range are designed in conformity with the requirements of the RoHS directive (European Directive 2011/65/EU of 8 June 2011) and do not contain, or only contain in the authorised proportions, lead, mercury, cadmium, hexavalent chromium or flame retardants (polybrominated biphenyls - PBB, polybrominated diphenyl ethers - PBDE) as mentioned in the Directive

As the products of the range are designed in accordance with the RoHS Directive (European Directive 2002/95/EC of 27 January 2003), they can be incorporated without any restriction in an assembly or an installation subject to this Directive.

Details of ROHS and REACH substances information are available on the Schneider-Electric Green Premium website

http://www2.schneider-electric.com/sites/corporate/en/products-services/green-premium/green-premium.page

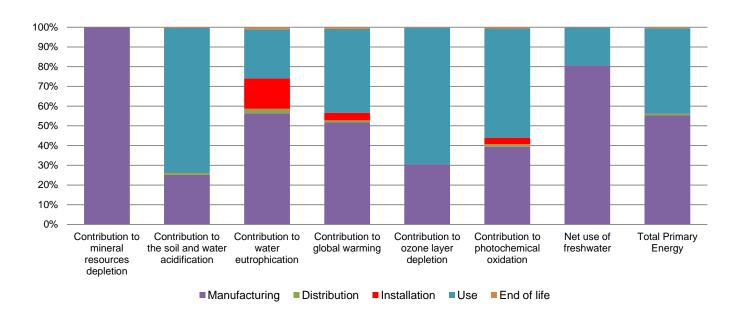
Additional environmental information

The EXXACT SW TWO-WAY WITH LAMP presents the following relevent environmental aspects							
Manufacturing	Manufactured at a Schneider Electric production site ISO14001 certified						
	Weight and volume of the packaging optimized, based on the European Union's packaging directive						
Distribution	Packaging weight is 34.5 g, consisting of cardboard (96.78%), paper (3.22%)						
	Product distribution optimised by setting up local distribution centres						
Use	The product does not require special maintenance operations.						
	End of life optimized to decrease the amount of waste and allow recovery of the product components and materials						
	This product contains Electronic card (0.396g) that should be separated from the stream of waste so as to optimize end-of-life treatment.						
End of life	The location of these components and other recommendations are given in the End of Life Instruction document which is available on the Schneider-Electric Green Premium website						
	http://www2.schneider-electric.com/sites/corporate/en/products-services/green-premium/green-premium.page						
	Based on "ECO'DEEE recyclability and recoverability calculation method" Recyclability potential: 57% (version V1, 20 Sep. 2008 presented to the French Agency for Environment and Energy Management: ADEME).						

Environmental impacts

Reference life time	20 years					
Product category	Passive products - non-continuous operation					
Installation elements	No special components needed					
Use scenario	Product dissipation is 0.03325 W full load, loading rate is 30% and service uptime percentage is 30%					
Geographical representativeness	Europe					
Technological representativeness	The main function of EXXACT SW TWO-WAY WITH LAMP SCREWLESS WHITE is to offer a standard to high-end range of switches for flush or surface mounting. Depending of version it can be combined with various kinds of design frames in different colours. EXXACT Rocker Switches 16A, 250V AC (10A for the crown, clutch 5K) with red LED display.					
	Manufacturing	Installation	Use	End of life		
Energy model used	Energy model used: Ringsted, Denmark	Electricity Mix; AC; consumption mix, at consumer; < 1kV; EU-27	Electricity Mix; AC; consumption mix, at consumer; < 1kV; EU-27	Electricity Mix; AC; consumption mix, at consumer; < 1kV; EU- 27		

Compulsory indicators EXXACT SW TWO-WAY WITH LAMP - WDE002164							
Impact indicators	Unit	Total	Manufacturing	Distribution	Installation	Use	End of Life
Contribution to mineral resources depletion	kg Sb eq	2.96E-04	2.96E-04	0*	0*	0*	0*
Contribution to the soil and water acidification	$kg SO_2 eq$	5.32E-03	1.34E-03	5.99E-05	2.62E-06	3.90E-03	2.03E-05
Contribution to water eutrophication	kg PO ₄ ³⁻ eq	5.86E-04	3.30E-04	1.38E-05	9.03E-05	1.46E-04	5.66E-06
Contribution to global warming	kg CO ₂ eq	1.22E+00	6.30E-01	1.31E-02	4.71E-02	5.16E-01	1.07E-02
Contribution to ozone layer depletion	kg CFC11 eq	1.81E-07	5.51E-08	2.66E-11	1.18E-10	1.25E-07	4.67E-10
Contribution to photochemical oxidation	kg C₂H₄ eq	3.33E-04	1.31E-04	4.28E-06	1.13E-05	1.84E-04	2.12E-06
Resources use	Unit	Total	Manufacturing	Distribution	Installation	Use	End of Life
Net use of freshwater	m3	6.98E-03	5.63E-03	1.17E-06	1.43E-06	1.35E-03	9.25E-06
Total Primary Energy	MJ	2.05E+01	1.13E+01	1.76E-01	9.62E-03	8.90E+00	9.63E-02



Optional indicators		EXXACT SW TWO-WAY WITH LAMP - WDE002164					
Impact indicators	Unit	Total	Manufacturing	Distribution	Installation	Use	End of Life
Contribution to fossil resources depletion	MJ	1.39E+01	8.32E+00	1.84E-01	9.07E-03	5.31E+00	9.04E-02
Contribution to air pollution	m³	1.34E+02	1.10E+02	5.58E-01	1.83E-01	2.21E+01	7.14E-01
Contribution to water pollution	m³	5.72E+01	3.01E+01	2.16E+00	2.49E+00	2.16E+01	8.61E-01
Resources use	Unit	Total	Manufacturing	Distribution	Installation	Use	End of Life
Use of secondary material	kg	3.41E-02	3.41E-02	0*	0*	0*	0*
Total use of renewable primary energy resources	MJ	2.22E+00	1.47E+00	2.47E-04	0*	7.48E-01	0*
Total use of non-renewable primary energy resources	MJ	1.83E+01	9.88E+00	1.76E-01	9.58E-03	8.15E+00	9.62E-02
Use of renewable primary energy excluding renewable primary energy used as raw material	MJ	2.08E+00	1.33E+00	2.47E-04	0*	7.48E-01	0*
Use of renewable primary energy resources used as raw material	MJ	1.38E-01	1.38E-01	0*	0*	0*	0*
Use of non renewable primary energy excluding non renewable primary energy used as raw material	MJ	1.73E+01	8.90E+00	1.76E-01	9.58E-03	8.15E+00	9.62E-02
Use of non renewable primary energy resources used as raw material	MJ	9.83E-01	9.83E-01	0*	0*	0*	0*
Use of non renewable secondary fuels	MJ	0.00E+00	0*	0*	0*	0*	0*
Use of renewable secondary fuels	MJ	0.00E+00	0*	0*	0*	0*	0*
Waste categories	Unit	Total	Manufacturing	Distribution	Installation	Use	End of Life
Hazardous waste disposed	kg	4.05E+00	3.95E+00	0*	0*	0*	9.66E-02
Non hazardous waste disposed	kg	2.11E+00	1.46E-01	4.66E-04	3.47E-02	1.93E+00	3.03E-04
Radioactive waste disposed	kg	1.65E-03	7.91E-05	3.32E-07	0*	1.57E-03	4.81E-07
Other environmental information	Unit	Total	Manufacturing	Distribution	Installation	Use	End of Life
Materials for recycling	kg	4.91E-02	1.06E-02	0*	0*	0*	3.85E-02
Components for reuse	kg	0.00E+00	0*	0*	0*	0*	0*
Materials for energy recovery	kg	1.61E-03	1.83E-04	0*	0*	0*	1.43E-03
Exported Energy	MJ	6.36E-04	0*	0*	6.36E-04	0*	0*

^{*} represents less than 0.01% of the total life cycle of the reference flow

Life cycle assessment performed with EIME version EIME v5.5, database version 2015-04.

The manufacturing phase is the life cycle phase which has the greatest impact on the majority of environmental indicators (based on compulsory indicators).

Please note that the values given above are only valid within the context specified and cannot be used directly to draw up the environmental assessment of an installation.

ENVPEP101002EN_V1 - Product Environmental Profile - EXXACT SW TWO-WAY WITH LAMP

 Registration N°
 ENVPEP101002EN_V1
 Drafting rules
 PCR-ed3-EN-2015 04 02

 Date of issue
 02/2018
 Supplemented by Information and reference documents
 PSR-0005-ed2-EN-2016 03 29

 Validity period
 5 years
 www.pep-ecopassport.org

Independent verification of the declaration and data, in compliance with ISO 14025: 2010

Internal X External

The elements of the present PEP cannot be compared with elements from another program.

Document in compliance with ISO 14025: 2010 « Environmental labels and declarations. Type III environmental

declarations »

Schneider Electric Industries SAS

Country Customer Care Center

http://www2.schneider-electric.com/sites/corporate/en/support/operations/local-operations/local-operations.page

35, rue Joseph Monier

CS 30323

F- 92506 Rueil Malmaison Cedex RCS Nanterre 954 503 439

Capital social 896 313 776 €

www.schneider-electric.com Published by Schneider Electric

ENVPEP101002EN_V1 © 2016 - Schneider Electric – All rights reserved 02/2018